



options let you accent your style and personalize your look. It's an easy choice. Modern luxury, backed by the #1 preferred brand by builders.




Features

- · Clean face trim provides beautiful flush-to-the-wall finish
- Luxurious crystal glass
- Enhanced safety with the IntelliFire Touch® ignition system
- IntelliFire® touchscreen remote comes standard; add the IntelliFire app or wireless wall switch for the solution that fits your life
- Industry leading end-to-end flame technology
- · Define your design with four sizes—in single sided or see-through configurations—and multiple customization options
- Up to 58,000 BTUs
- Available in 36, 48, 60 and 72" models
- Optional Passive Heat[™] enables a TV or heat sensitive materials to be placed just 12" above fireplace opening without a mantel

Options

Fronts








Four Square*

Illusion*

Clean Face

Finishes





Black

New Bronze

Interiors



Crystal Glass

Ebony Glass

Cobalt Glass

Amber Glass

Red Glass

Natural Log Set (Requires glass media)

Lighting

With Lighting





Without Lighting

Reflective Liner



A fade-resistant black glass liner multiplies the flames and adds intensity to the fire

Cover: Crave7260 using Passive Heat kit, shown with Clean Face front in black, lighting, amber glass media and reflective black glass liner. Left: Crave8472 See-through shown with Clean Face front in black, cobalt glass media

^{*} Four Square and Illusion fronts not available for Crave 72".

Crave 60



Options, continued

Controls

IntelliFire App

All the features of a remote control with an app installed on your smart device. Monitor your fire from anywhere or even control it with the sound of your voice. IntelliFire is compatible with voice assistants

Amazon Alexa and Google Assistant.



Touchscreen Remote

Features: on/off, flame height adjustment, fan speed, lights adjustment, thermostat mode, room temperature readout, child lock, timer mode, battery backup, cold climate mode, power vent, wall docking station (fan, lights and power vent are dependent on your fireplace).

Wireless Wall Switch

Features: on/off, battery strength indicator, cold climate mode.



Technology

IntelliFire Touch Ignition System

IntelliFire Touch is our most advanced intermittent-pilot ignition (IPI) system, making operating your appliance simple, smart and safe. Select from the IntelliFire app, touchscreen remote or wireless wall switch for the solution that fits your life.

Direct Vent Technology

Direct Vent fireplaces remove 100% of combustion exhaust and odors outside of the home. These sealed fireplaces provide optimal heat, conserve energy and ensure clean, safe indoor air quality. To learn more, visit heatilator.com.

Heat Management Solutions

Bring the warmth from your fireplace to the rest of your home, up to 20 feet away. Heat management solutions can redirect up to 50% of the heat to another area, and reduce wall temperatures above the fireplace. Choose between:

- Heat-Zone® kit to transfer heat where you want it
- Heat-Out® kit to redirect heat from the fireplace outside the home
- Passive Heat kit allows heat to naturally rise and disperse at ceiling height without the use of a fan.
 Choose side, front or open wall register, enabling a TV or heat sensitive materials to be placed just 12" above fireplace opening without a mantel.



Side Register



Front Register



Open Wall Register (opening 2" from ceiling)





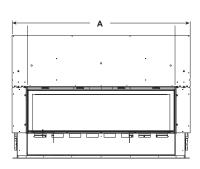


Specifications

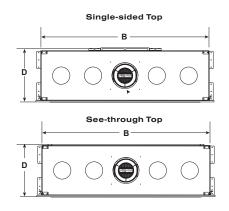
MODEL	FRONT WIDTH (A)	BACK WIDTH (B)	HEIGHT (C)	DEPTH (D)	GLASS SIZE	BTU/HR INPUT(NG)
CRAVE4836,	46-3/16"	46-3/16"	41-3/4"	17-1/8"	35-1/2" x 12-1/2"	17,500 - 30,000 (NG)
CRAVE4836ST	[1173]	[1173]	[1060]	[435]	[902 x 318]	15,500 - 29,000 (LP)
CRAVE6048,	58"	58"	41-3/4"	17-1/8"	47-1/2" x 12-1/2"	21,000 - 40,000 (NG)
CRAVE6048ST	[1473]	[1473]	[1060]	[435]	[1207 x 318]	19,500 - 40,000 (LP)
CRAVE7260,	70"	70"	47-3/4"	17-1/8"	59-1/2" x 12-1/2"	26,000 - 50,000 (NG)
CRAVE7260ST	[1778]	[1778]	[1213]	[435]	[1511 x 318]	22,000 - 41,000 (LP)
CRAVE8472,	82"	82"	47-3/4"	17-1/8"	71-1/2" x 12-1/2"	30,000 - 58,000 (NG)
CRAVE8472ST	[2083]	[2083]	[1213]	[435]	[1861 x 318]	24,000 - 46,000 (LP)

c

Front

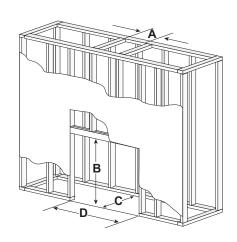


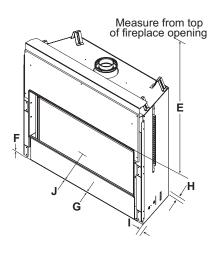
Left Side



Framing Dimensions

MODEL	A ROUGH OPENING (VENT PIPE)	B ROUGH OPENING (HEIGHT)	C ROUGH OPENING (DEPTH)	D ROUGH OPENING (WIDTH)	E CLEARANCE TO CEILING	F COMBUSTIBLE FLOOR	G COMBUSTIBLE FLOORING	H BEHIND APPLIANCE	I SIDES OF APPLIANCE	J FRONT OF APPLIANCE
CRAVE4836,	10"	42"	18-1/4" [464]	48-1/4"	31"	0"	0"	1"	1"	48"
CRAVE4836ST	[254]	[1067]	ST: 17" [432]	[1226]	[787]	[0]	[0]	[25]	[25]	[1219]
CRAVE6048,	10"	42"	18-1/4" [464]	60-1/4"	31"	0"	0"	1"	1"	48"
CRAVE6048ST	[254]	[1067]	ST: 17" [432]	[1530]	[787]	[0]	[0]	[25]	[25]	[1219]
CRAVE7260,	10"	48"	18-1/4" [464]	72-1/4"	31"	0"	0"	1"	1"	48"
CRAVE7260ST	[254]	[1219]	ST: 17" [432]	[1835]	[787]	[0]	[0]	[25]	[25]	[1219]
CRAVE8472,	10"	48"	18-1/4" [464]	84-1/4"	31"	0"	0"	1"	1"	48"
CRAVE8472ST	[254]	[1219]	ST: 17" [432]	[2140]	[787]	[0]	[0]	[25]	[25]	[1219]





The rough framing dimensions shown represent the distance from stud to stud only and do not take into consideration the addition of drywall. Please refer to installation instructions for complete specifications and drawings when installing this product. Go to heatilator.com to download.

For product-specific clearance dimensions, including minimum vertical venting requirements prior to the addition of elbows, please visit heatilator.com.





Exceptional Value + Dependability Why do contractors, architects and homebuyers trust Heatilator? Because we mix value with dependability. Established in 1927, Heatilator has built a long-standing reputation for providing quality, dependable hearth products at unbeatable values. Today, Heatilator remains the most preferred, recommended and installed fireplace brand among building professionals.



Our Sustainability Story

Our history of leadership in the hearth industry compels us to now lead the way in developing manufacturing practices that ensure our planet remains as durable, beautiful and long-lasting as our products. Find out how we are leading the industry in sustainable practices by scanning the code.

Efficiency Ratings

EnerGuide (CSA P.4.1-15) — Used in Canada and some U.S. states to measure annual fireplace efficiency.

Crave6048 See-through shown with Illusion front in new bronze, amber glass media and log set

CRAVE4836	CRAVE4836ST	CRAVE6048	CRAVE6048ST	CRAVE7260	CRAVE7260ST	CRAVE8472	CRAVE8472ST
47.8% (NG),	45.9% (NG),	53.2% (NG),	51.3% (NG),	52.6% (NG),	57.4% (NG),	51.3% (NG),	55.9% (NG),
50.8% (LP)	50.1% (LP)	56.3% (LP)	57% (LP)	52.2% (LP)	56.1% (LP)	49.9% (LP)	57.7% (LP)

Available from

meatilator

The first name in fireplaces

800-927-6841 | heatilator.com



youtube.com/HeatilatorFireplaces

HTL-1090U-0324

Limited Lifetime Warranty¹

The strongest in the industry, Heatilator provides a limited lifetime warranty on gas-burning products of the most important aspects: firebox and heat exchanger.

¹ For full warranty details go to heatilator.com.

The information provided in this literature is for planning purposes only and subject to change. Please consult th installation manual for actual installation. Actual product appearance may differ from product images.

Fireplace glass and other surfaces get extremely HOT and can cause severe burns if bruched. Do not remove the protective safety screen from the front of the glass. Keep a safe distance away. To learn more visit www.heatilator.com/fireplacesatety.

Google, YouTube and Google Home are trademarks of Google LLC. Amazon, Alexa, and all related logos are trademarks of Amazon.com, Inc. or its affiliates.



