

# **ABSOLUTE SERIES PELLET STOVES**



## **Absolute63**



Heating Capacity <sup>1</sup>	3,400 sq ft					
BTU/hr Input <sup>2</sup>	14,100 - 61,800					
Efficiency <sup>3</sup>	83% LHV/77% HHV					
Emissions	1.4 g/hr					
<b>Hopper Capacity</b>	72 lb					
Feed Rate	8lb/hr					
Venting Size	3"					
Weight	337 lb					

## **Absolute43**



27 - 24%						
Heating Capacity <sup>1</sup>	2,400 sq ft					
BTU/hr Input <sup>2</sup>	14,100 - 44,200					
Efficiency <sup>3</sup>	82% LHV/77% HHV					
Emissions	0.99 g/hr					
<b>Hopper Capacity</b>	52 lb					
Feed Rate	5lb/hr max					
Venting Size	3"					
Weight	301 lb					



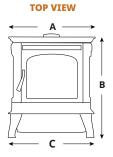
Easy operation with the Harman EASY Touch Control

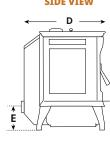


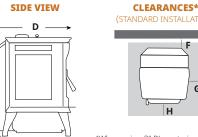
Quickly observe fuel levels through the tinted lid of the large hopper

#### **Absolute Series Specifications**

	Α	В	С	D	E	F	G	Н	I	Minimum Floor Protection
Absolute63	28-1/16"	32-9/16"	27-5/8"	29-9/16"	7-15/16"	2"	6"	6"	6-1/4"	28-1/2"W x 29-1/2"D
	(713mm)	(827mm)	(702mm)	(751mm)	(202mm)	(51mm)	(152mm)	(152mm)	(159mm)	(724mm x 749mm)
Absolute43	24-1/16"	29-1/2"	24-9/16"	26-1/2"	7-15/16"	2"	6"	6"	6-1/4"	25-7/8"W x 28"D
	(611mm)	(749mm)	(624mm)	(673mm)	(202mm)	(51mm)	(152mm)	(152mm)	(159mm)	(657mm x 711mm)











\*When using 3" PL vent pipe, there must be 3" clearance to combustibles.

A large and concealed ash pan provides easy access and reduces maintenance time

For those who seek sophistication in all areas of life, there are the Absolute series pellet stoves. They're unparalleled, only attaining the Harman name after achieving strict quality standards. Performance and engineering excellence are infused into every detail of the Absolute43 and Absolute63. From transitional styling and industry-leading heat, to whisper-quiet operation and Harman EASY Touch Control, this is the new standard of greatness.



**EASY Touch Controls** easy to use, one-screen operation with menus for scheduling, diagnostics, cleaning prompts and fuel gauges



Wireless Room Sensor compliments the Easy Touch Control system and gives you the most precise temperatures where you want to feel the heat



Variable speed fans and multidirectional airflow vents send warmth out into the room



**ESP Temperature Contol** an exhaust sensing probe system delivers precise heating control and constantly monitors and adjusts heat output to maintain set room temperatures



PelletPro™ Technology makes it possible to burn any grade of pellet fuel with maximum heat and efficiency. A bottom-up feed system burns each pellet completely and allows for 24-hour heating



EPA and Tax Credit Certified save money and be kind to the environment with industry leading technology and high efficiency

\*\*Up to \$2,000 per qualifying purchase per year

#### Scan to learn more.



For full warranty details, visit www.forgenflame.com. 'See your local authorized Harman dealer for help in determining the product that best suits your heating needs based on climate and home efficiency. <sup>2</sup>EPA tested input. <sup>3</sup>Weighted average LHV (Low Heating Value) efficiency, HHV (High Heat Value) efficiency used to qualify products for Tax Credit beginning in 2023.

Actual product appearance, including flame, may differ from image. Product specifications and pricing subject to change without notice. The images and descriptions in this brochure are provided to assist you in product selection only. Fuel density and pellet shape may affect hopper capacity. BTUs may vary depending on type of fuel used. Refer to installation manual for complete clearance requirements and specifications. Appliance surfaces get extremely HOT and can cause severe burns if touched. Keep a safe distance away. To learn more visit www.forgenflame.com/pages/fireplace-safety.

FORGENFLAME.COM