P-Series Pellet Stoves



H arman P-Series stoves are a true testament to engineering excellence and heating performance. These customizable units create a striking statement in your living space, blending clean lines and mechanical flair with the elegant design of your home. Multiple sizes allow for seamless integration into any room, while efficiently heating your space.

Features

- Quiet, variable-speed blower
- · High efficiencies with accordion heat exchanger
- Room temperature regulated to within one degree
- · Cleaner glass thanks to exclusive air wash system
- Easy to use with hidden, color control
- · Less loading with large hopper capacities
- · Less maintenance with large ash pan
- · Elegant flame-reactive mirrored glass
- Installation made easy with direct vent

Key Technologies

ESP Temperature Control Harman pellet products

utilize an Exhaust Sensing Probe system (ESP) to deliver precise heat control. ESP constantly monitors and adjusts heat output to maintain set room temperatures within one degree.

PelletPro[™] Technology This patented system makes it possible to burn any grade of pellet fuel with maximum heat and efficiency. A bottom-up feed system burns each pellet completely and allows for 24-hour heating.



Shown on cover: P43 with optional modern door trim, air grille, trail rider slate inlay and black

Aesthetic Options

Trim Kits - Include door trim, ash lip and ash door trim. Available in brushed stainless steel.



P43/P61 Leaf



P43/P61/P68 Modern

Air Grille – available in brushed stainless steel.

Side Heat Shields



Matte Black with Stainless Steel accent Matte Black

Ash Door Inlays



Deer Slate



Trail Riders Slate

P68 Leaf



heat shields with brushed stainless accent and log set.

Logs



Ceramic Log Kit

Utility Options



55lb hopper extention (P43) 60lb hopper extention (P61 & P68)

Installation Solutions



Direct Vent Wall Pass-Through



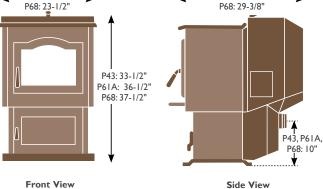
Outside Air Termination Cap



÷

Harman Protect Cast Iron Hearth Pad

Specifications P43: 22" P43: 28-5/8" P61A: 23-1/2" P61A.29-3/8" P68: 23-1/2"



P43 Pellet Stove

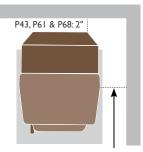
BTU/Hr Input ¹ I	7,200-43,500
Efficiency ²	34% LHV; 77% HHV
Emissions	95g/hr
Heating Capacity ³ 8	300-2,400 sq ft
Hopper Capacity 5 105lbs with optional hoppe	
Fuel Type F	Pellet
Feed Rate I	.9-4.7lb/hr
Venting Size 3	3"
Weight	213 lb

Floor Protection

P61 Pellet Stove BTU/Hr Input¹..... 21,400-60,700 Efficiency²...... 85% LHV; 79% HHV Emissions..... I.5g/hr Heating Capacity³..... 1,300-3,500 sq ft Hopper Capacity...... 72 lb 132lbs with optional hopper extension

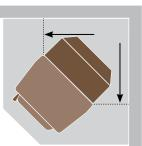
Fuel Type..... Pellet Feed Rate..... I.5-6.6lb/hr Venting Size...... 3" Weight..... 247 lb Mobile Home Approved

Clearance to Combustibles



P43: 10" with side shield; 16" w/o side shield P43: 10 with side shield, P61 & P68: 14" with side shield; 20" w/o side shield

Standard Installation



P43: 9" with or without side shield P61 & P68: 9" with side shield; 13" w/o side shield

Corner Installation

P68 Pellet Stove

BTU/Hr Input ¹	20,200-67,600
Efficiency ²	85% LHV; 79% HHV
Emissions	I.4g/hr
Heating Capacity ³	I,500-3,900 sq ft
Hopper Capacity 136lbs with optional hop	
Fuel Type	Pellet
Feed Rate	1.7-7.8lb/hr
Venting Size	3"
Weight	259 lb
Mobile Home Approved	

Stove	P43	P61	P68
Standard Installation	25-7/16"x 26-3/4" minimum 25-7/16"x 33-3/16" if touching wall	25-1/8"x 27-3/4" minimum 25-1/8"x 34-3/16" if touching wall	25-3/16"x 27-3/4" minimum 25-3/16"x 54" if touching wall
Corner Installation	40"x 40" touching wall	40"x 40" touching wall	40"x 40" touching wall

A Standard of Excellence

In 1979, Dane Harman used his welding skills and design talent to build his first wood stove, setting the stage for a journey full of entrepreneurial energy and innovation. Built to a Standard and Not a Price has remained an unwavering promise since that first model was constructed, and is exemplified today through Harman's multiple patents and industry awards. Harman heating solutions are built to withstand the test of time with reliable warmth and aesthetic elegance, staying true to Dane's dedication to optimal performance and engineering excellence.

YOUR HARMAN DEALER IS:

BY FORGE & FLAME

WWW.HARMANSTOVES.COM

facebook.com/HarmanStoves

youtube.com/HarmanStoves

HAR-1714U-0823

LIMITED LIFETIME WARRANTY⁴

The strongest in the industry, Harman provides a limited lifetime warranty on the most important aspects: firebox and heat exchanger.

¹EPA tested input ¹Weighted Average LHV (Low Heating Value) Efficiency. HHV (High Heat Yalue) efficiency used to qualify products for Tax Gredit beginning in 2021. ³See you local authorized Harman dealer for help in determining the product that best suits an dealer for help in determining the product that best suits sed on climate and home efficiency. ⁴For full warranty details,

uct appearance, including flame, may differ from image. Product s and pricing subject to change without notice. The images and in this brochure are provided to assist you in product selection ape may affect hopper capa Refer to the termination of termi ty. Btu's may vary nsity and pellet sha type of fuel used.

Appliance surfaces get extremely HOT and can cause severe burns if touched. Keep a safe distance away. To learn more visit www.barmanstroves.com/fireplacessafete