

his tribute to decades of Harman success burns with an uncompromising commitment to quality. The XXV-TC pellet stove is popular for its cast iron workmanship and intricate oak leaf styling, but loved for its unmatched temperature accuracy and control. Harman continues to raise the standard for excellence, with the revolutionary EASY Touch Control system making the pellet stove experience easier and more intuitive than ever before.

EASY Touch Control

Sealed hopper holds up to 65lb

Large viewing area

Five distinctive finishing colors available

Large, concealed ash pan

Intricate cast detailing Variable speed blower Flame-reactive mirrored glass

EASY Touch Control

The Harman EASY Touch Control is the most advanced control system ever created—and makes it easy to heat your home:

- Easy: Operate your stove with our intuitive, Harmanexclusive touch control
- Accurate: Keep your desired heat levels all day, every day and fuel using the scheduling feature and wireless room sensor
- Smart: Maintain optimal stove performance with automatic maintenance notifications and intelligent diagnostics
- Yearly Savings: Save more money on your heating bill with Harman's industry-leading technology and features





Features

- Smart operation with EASY Touch Controls
- Near silence in Whisper mode¹
- · View fuel levels easily with tinted hopper lid
- Less loading with 65lb hopper capacity
- Elegant flame-reactive mirrored glass
- Installation made easy with direct vent
- Temperature accuracy with wireless room sensor

Options

- Matte Black, Porcelain Twilight, Porcelain Majolica Brown
- Direct vent wall pass-through
- Outside air kit
- Top vent adapter
- Outside temperature kit



Matte Black (standard)



Porcelain Twilight



Porcelain Majolica Brown

Key Technologies



EASY Touch Control Harman's easy-to-use, industry-leading touch control provides one screen operation and access to optional menus such as scheduling, diagnostics, cleaning prompts and fuel gauges that give you complete control of your stove.



Wireless Room Sensor Complements the EASY Touch Control system and gives you the most precise temperatures where you want to feel the heat.



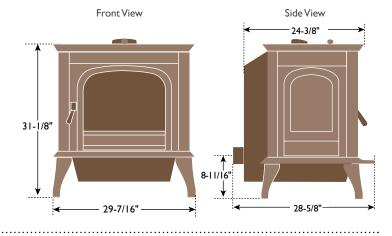
PelletPro[™] Technology This patented system makes it possible to burn any grade of pellet fuel with maximum heat and efficiency. A bottom-up feed system burns each pellet completely and allows for 24-hour heating.

ESP Temperature Control This stove utilizes an Exhaust Sensing Probe (ESP) system to deliver precision heating control. ESP constantly monitors and adjusts heat output to maintain set room temperatures within one degree.

.....

Specifications

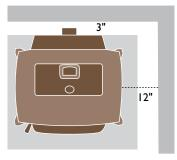
| BTU/hr Input ² | ,000 - 48,000 👎 |
|-------------------------------|-----------------|
| Efficiency ³ | 78% LHV; 73% HH |
| Emissions | I.75 g/hr |
| Heating Capacity ⁴ | 900-2,300 sq ft |
| Hopper Capacity | 65 lb |
| Fuel Type | Pellet |
| Feed Rate | I.8-5.4 lb/hr |
| Venting Size | 3" |
| Weight | 365 lb |
| | |



Clearance to Combustibles

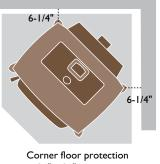
| Minimum Floor Pro | otection |
|-------------------|-----------------------|
| Standard | 36"x 29" |
| Corner | 36"x 36" ⁵ |

Standard Installation



Floor protection 36" x 29" minimum

Corner Installation



36" x 36" minimum

Your Harman dealer is:



PHONE: 800-664-3119 WWW.HARMANSTOVES.COM

utube.com/HarmanStoves

HAR-1712U-0723

LIMITED LIFETIME WARRANTY⁶ The strongest in the industry, Harman provides a limited lifetime warranty on most important aspects: firebox and heat exchanger.

¹ Based on third party accredited lab testing with units set on high and Absolute43 in Whisper mode. 'EPA tested input: Weighted average LHV (Low Heating Yalue) efficiency. HHV (High Heat Yalue) efficiency used to qualify products for Tax Credit beginning in 2021. 'See your local authorized Harman dealer for heip in determining the product that best suits your heating needs based on climate and home efficiency. 'Hor full warranty details, visit www.harmanstoves.com.'

Actual product appearance, including flame, may differ from image. Tested by OMIN-Test Laboratories - XNTM E 1509-04, ULC/OBAC1482:M1990, ULC/S27-00. Product specifications and pricing subject to change without notice. The images and descriptions in this brochure are provided to assist you in product selection only. Fuel density and pellet shape may affect hopper capacity. BIU's may vary degending

Fuel density and pellet shape may affect hopper capacity. BTU's may vary depending on type of fuel used. Refer to installation manual for complete clearance requirements and specifications. Frondare: two and insert surfaces get extremely HOT and can cause severe hurns.

Fireplace, stove and insert surfaces get extremely HOT and can cause severe burns if touched. Keep a safe distance away. To learn more visit www.harmanstoves.com/ fireplacesafety