Specifications

MAJESTIC

#### Please consult the manufacturer's installation manual for all details and requirements before making a final design layout decision.

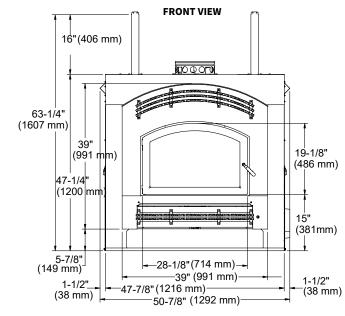
**Pioneer III** 



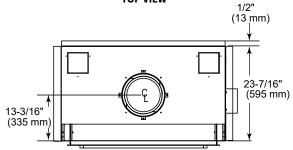
**EPA Wood-burning Fireplace** 

**Pioneer III** 

MODEL	FRONT WIDTH		BACK WIDTH		HEIGHT		DEPTH		VIEWING AREA
Pioneer III	Actual	Framing	Actual	Framing	Actual	Framing	Actual	Framing	341 sq in
	47-7/8"	51"	47-7/8"	51"	47-1/4"	63-1/4"	23-1/2"	24-1/2"	



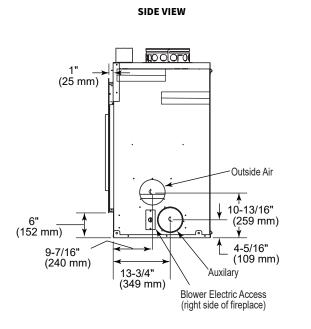
**TOP VIEW** 



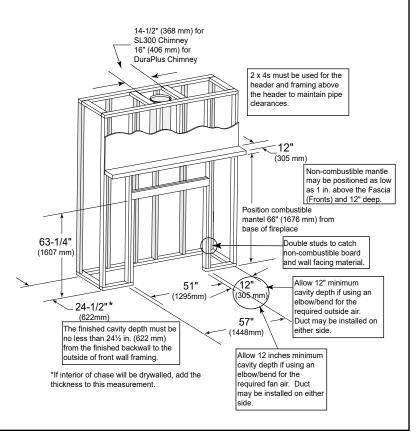
#### NOTE

The Pioneer III EPA wood fireplace utilizes HHT's SL300 series pipe which has a 10" outer dimension and an 8" inner dimension.

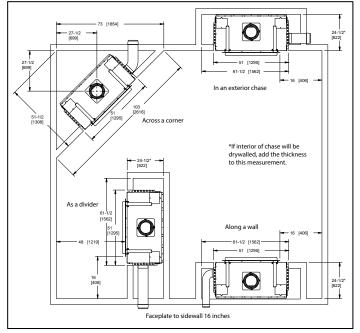
Duraplus 8" pipe, which has a 12" outer dimension and an 8" inner dimension, can also be used. Duraplus pipe requires a new starting collar.



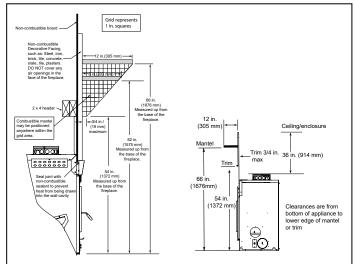
FRAMING DIMENSIONS



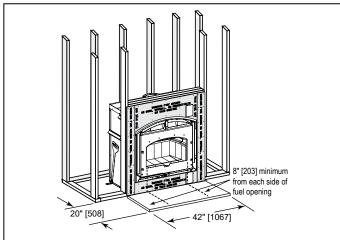
#### APPLIANCE LOCATION



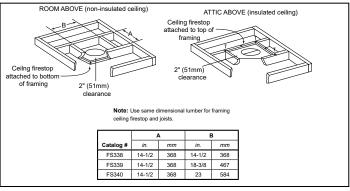
#### MANTEL PROJECTIONS



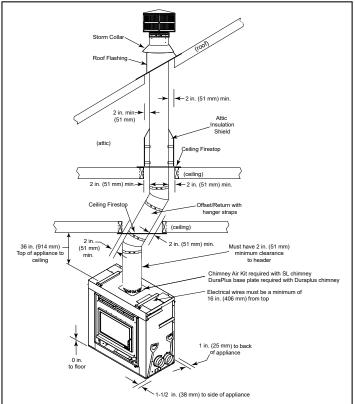
### **HEARTH EXTENTIONS**




#### **CEILING FIRESTOP INSTALLATION**



## **CLEARANCE TO COMBUSTIBLES**



### HEARTH EXTENTION CONSTRUCTION



## US UL 127-2011 (UM) 84-HUD Canada ULC-S610-2018 CSA-B365

Product information provided is not complete and is subject to change without notice. Product installation must adhere strictly to instructions accompanying product to avoid risk of fire and potential injury.

Additional information can be found online at www.majesticproducts.com

# MAJESTIC

