Specifications PIONEER II-C



Please consult the manufacturer's installation manual for all details and requirements before making a final design layout decision.

PIONEER II-C EPA Wood-burning Fireplace

SIDE VIEW



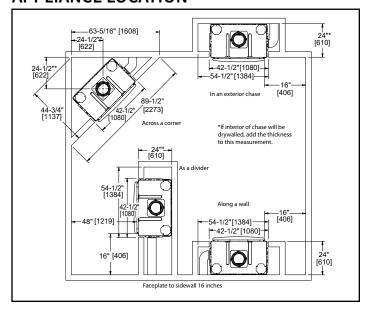
MODI	EL	FRONT WIDTH		BACK WIDTH		HEIGHT		DEPTH		VIEWING AREA
Pioneer-II-C		Actual	Framing	Actual	Framing	Actual	Framing	Actual	Framing	200
	′-II-C	40	42-1/2	40	42-1/2	40-1/2	56-3/4	23-1/2	24*	296 sq in

*If interior of chase will be drywalled, add the thickness of the drywall to this measurement. 1/2"[13]-23-1/2" [597] 12-3/4 [324] **TOP VIEW** 16" [406] 56-1/2" [1435] 31-1/8" [791] 16-3/4" [425] 40-1/2" [1029] 12" [305] 9-3/4" [248] 7-3/8"_ 5-7/8"^{_]} 27-3/8" [695] 1" [25] [187] [149] 37" [940] 40" [1016] [25] [25] 42" [1067]

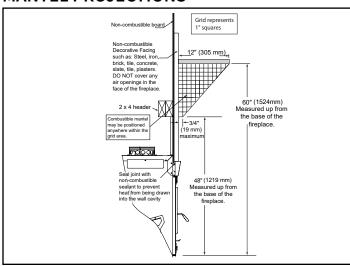
FRONT VIEW

Specifications PIONEER II-C

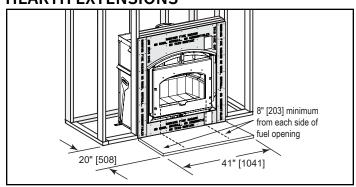
APPLIANCE LOCATION



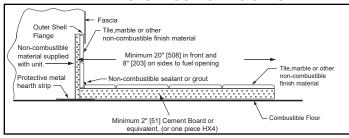
MANTEL PROJECTIONS



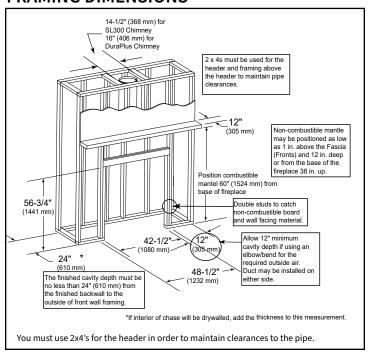
HEARTH EXTENSIONS



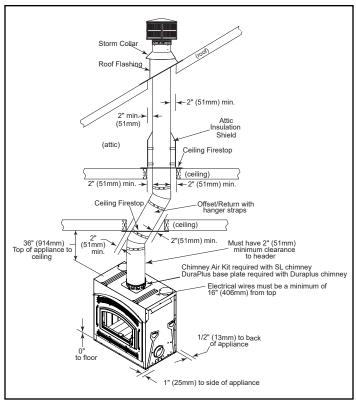
HEARTH EXTENSION CONSTRUCTION



FRAMING DIMENSIONS



CLEARANCE TO COMBUSTIBLES



PRODUCT LISTING CODES					
US	UL127-2011 (UM) 84-HUD				
Canada	ULC-S610-M87 (A1998)				

Product information provided is not complete and is subject to change without notice. Product installation must adhere strictly to instructions accompanying product to avoid risk of fire and potential injury.

Additional information can be found online at www.heatnglo.com



Lakeville, MN Web: heatnglo.com Phone: 800-926-4356

