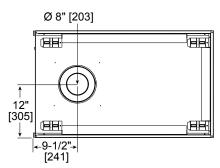
Specifications PIER-DV36IN



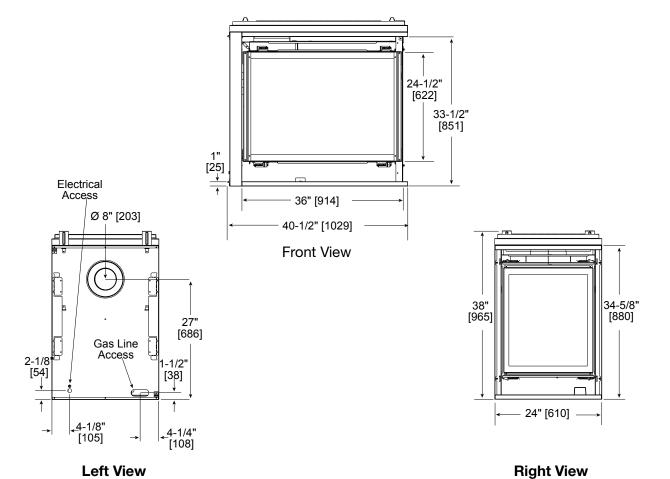
Please consult the manufacturer's installation manual for all details and requirements before making a final design layout decision.

PIER-DV36IN Pier Direct Vent Gas Fireplace

MODEL	HEIGHT		FRONT WIDTH		BACK WIDTH		DEPTH		GLASS SIZE
	Actual	Framing	Actual	Framing	Actual	Framing	Actual	Framing	33" x 21-5/8"
PIER-DV36IN	38"	38-1/8"	40-1/2"	40"	40-1/2"	40"	24"	23"	[838 X 549]
	[965]	[968]	[1029]	[1016]	[1029]	[1016]	[610]	[584]	



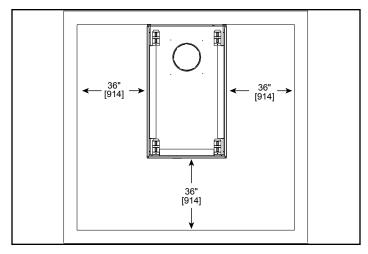
Top View



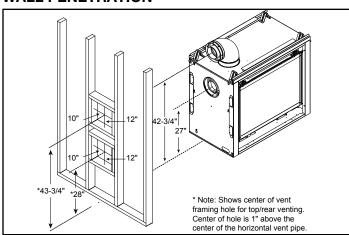
MINIMUM FIREPLACE CLEARANCES

AREA	TO COMBUSTIBLES
CLEARANCE TO CEILING	31
COMBUSTIBLE/NON-COMBUSTIBLE FLOOR	0
ENDS OF APPLIANCE	1/2
GLASS SIDES OF APPLIANCE	36

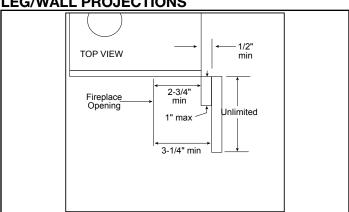
APPLIANCE LOCATION



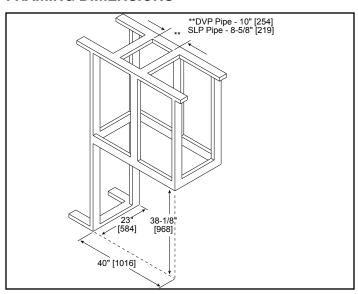
WALL PENETRATION



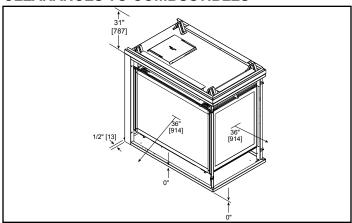
LEG/WALL PROJECTIONS



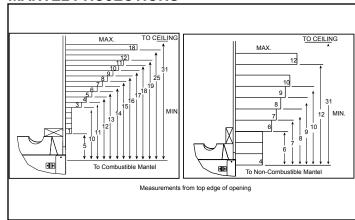
FRAMING DIMENSIONS



CLEARANCES TO COMBUSTIBLES



MANTEL PROJECTIONS



PRODUCT LISTING CODES				
US	ANSI Z21.88-2007			
CAN	CSA 2.33a-2007			
C UL US LISTED	UL307B			

Product information provided is not complete and is subject to change without notice. Product installation must adhere strictly to instructions accompanying product to avoid risk of fire and potential injury.

Additional information can be found online at www.heatilator.com



