Specifications Caliber 42



# Caliber 42

**Direct Vent Gas Fireplace** 

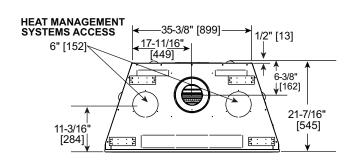
Scan QR code for installation manual for final dimensions and requirements.

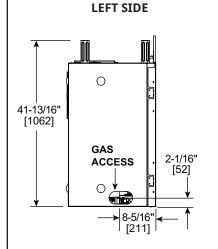


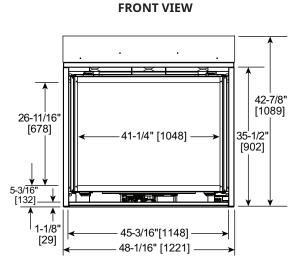
ACTUAL DIMENSIONS

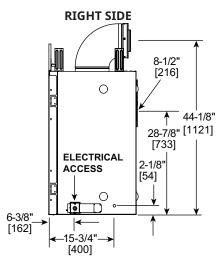
FRONT WIDTH	HEIGHT	DEPTH	GLASS SIZE	BTU/HOUR INPUT
48-1/16" [1221]	42-7/8" [1089]	21-7/16" [545]	41-1/4" x 26-11/16" [1048 X 678]	19,000 - 35,000 BTUs (NG) 17,000 - 34,000 BTUs (LP)

#### **TOP VIEW**



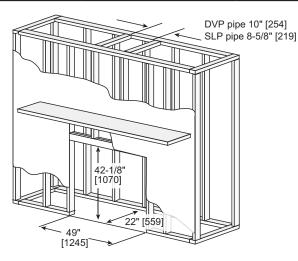






FRAMING	
DIMENSIONS	

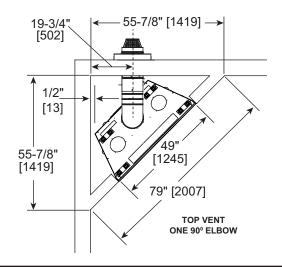
_	FRONT WIDTH	HEIGHT	DEPTH	WEIGHT
NS NS	49" [1245]	42-1/8" [1070]	22" [559]	194 LBS [88 KGS]



Adjust framing dimensions for interior chase sheathing (such as sheetrock)

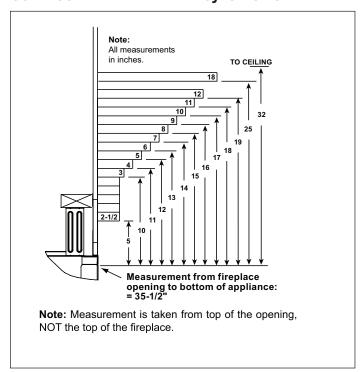
#### **BASIC CORNER INSTALLATION**

Reference install manual for additional venting scenarios

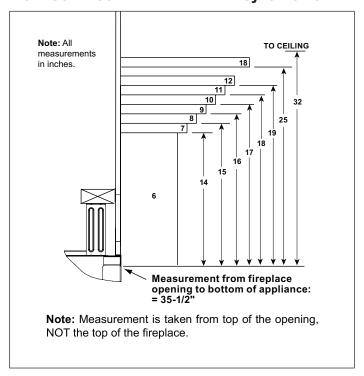


**Specifications** Caliber 42

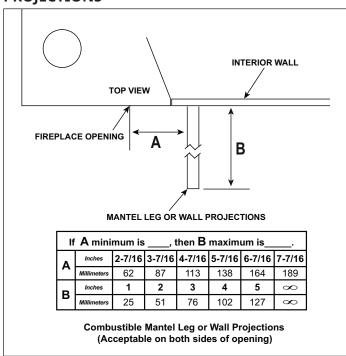
### **COMBUSTIBLE MANTEL PROJECTIONS**



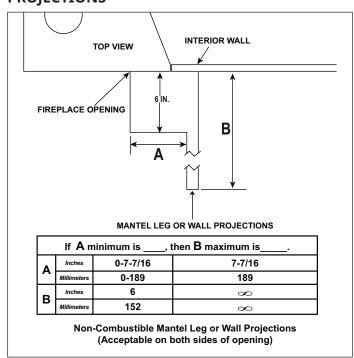
### **NON-COMBUSTIBLE MANTEL PROJECTIONS**



## COMBUSTIBLE MANTEL LEGS OR WALL PROJECTIONS



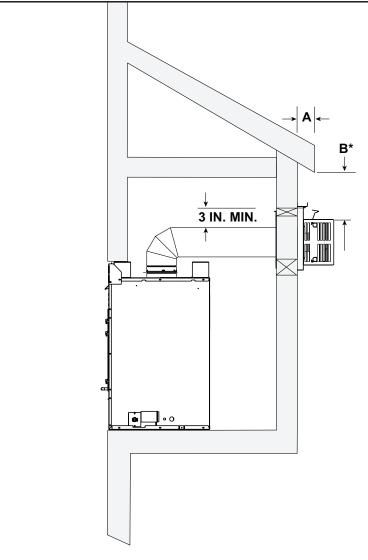
# NON-COMBUSTIBLE MANTEL LEGS OR WALL PROJECTIONS



If using heat management please refer to the fireplace installation manual for framing guidelines and reduced mantel clearances. Additional information on venting, TV clearances, finishing requirements, fronts, etc can be found in the installation and owner's manual

**Specifications** Caliber 42

### **EXTERIOR CHASE MINIMUM HEIGHT REQUIREMENTS**



- \* NOTE: If overhang (A) is less than 2 inches, clearance from top of termination cap to bottom of overhang (B) may be 0 inches.
- A Measured from back of vent cap to end of overhang
- B Measured from bottom of overhang to top of termination cap

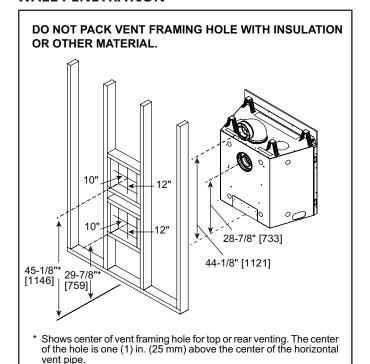
Vinyl Siding Shield (TRAP-VSS) Information

TRAP-VSS <u>required</u> if overhang (A) is greater than 3 inches but less than 5 inches and B dimension is less than 18 inches.

TRAP-VSS recommended if either of the below is true:

- Overhang (A) is less than 5 inches (to combat water infiltration)
- A vinyl overhang is present

#### WALL PENETRATION



PRODUCT LISTING CODES		
US	ANSI Z21.88-2019	
CAN	CSA 2.33-2019	
CUL US LISTED	UL307B	

Product information provided is not complete and is subject to change without notice. Product installation must adhere strictly to instructions accompanying product to avoid risk of fire and potential injury.



Heatilator — A Brand of Hearth & Home Technologies 7571 215th Street West | Lakeville, MN 55044 877-486-9123 | heatilator.com

