Specifications 8KL



No one builds a better fire

8KL

Direct Vent Gas Fireplace

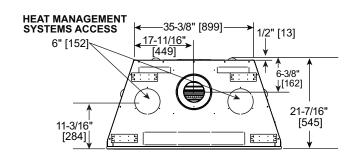
Scan QR code for installation manual for final dimensions and requirements.

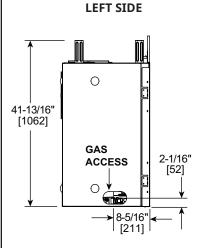


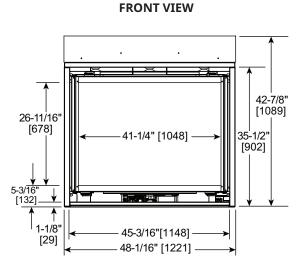
ACTUAL DIMENSIONS

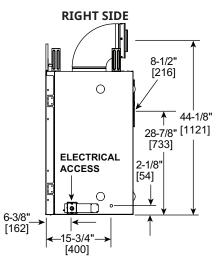
FRONT WIDTH	HEIGHT	DEPTH	GLASS SIZE	BTU/HOUR INPUT
48-1/16" [1221]	42-7/8" [1089]	21-7/16" [545]	41-1/4" x 26-11/16" [1048 X 678]	20,000 - 40,000 BTUs (NG) 22,000 - 40,000 BTUs (LP)

TOP VIEW



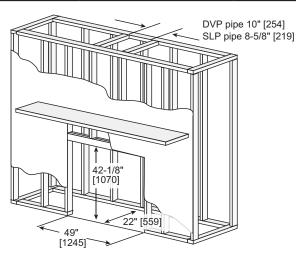






FRAMIN	1G
DIMENSI	ONS

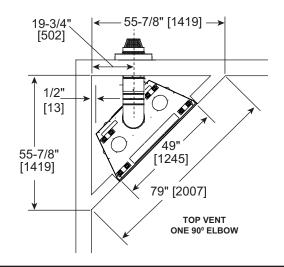
FRONT WIDTH	HEIGHT	DEPTH	WEIGHT
49" [1245]	42-1/8" [1070]	22" [559]	217 LBS [98 KGS]



Adjust framing dimensions for interior chase sheathing (such as sheetrock)

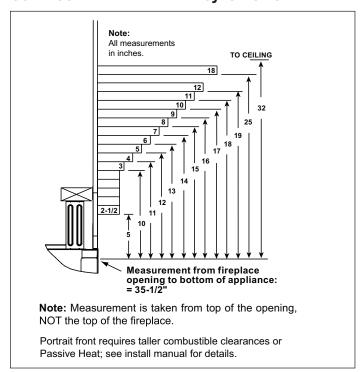
BASIC CORNER INSTALLATION

Reference install manual for additional venting scenarios

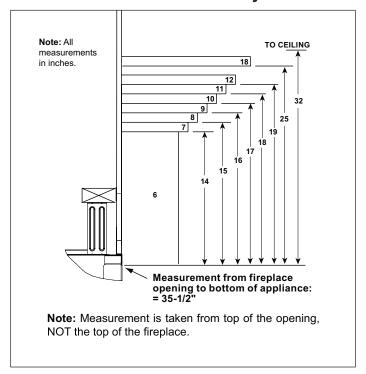


Specifications 8KL

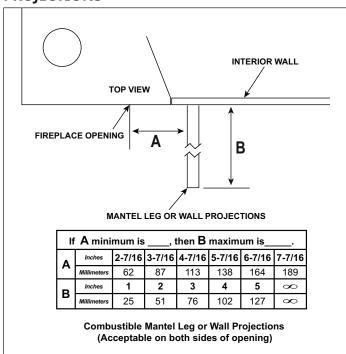
COMBUSTIBLE MANTEL PROJECTIONS



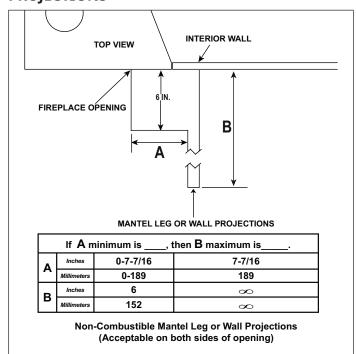
NON-COMBUSTIBLE MANTEL PROJECTIONS



COMBUSTIBLE MANTEL LEGS OR WALL PROJECTIONS



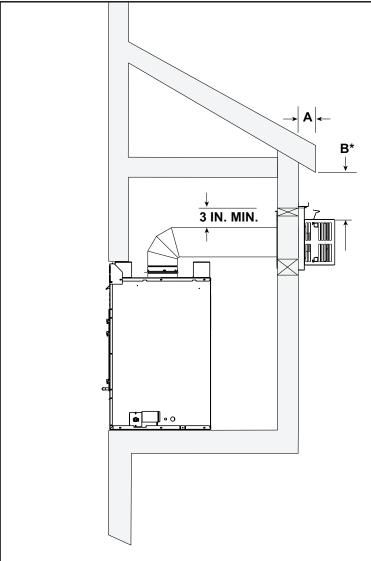
NON-COMBUSTIBLE MANTEL LEGS OR WALL PROJECTIONS



If using heat management please refer to the fireplace installation manual for framing guidelines and reduced mantel clearances. Additional information on venting, TV clearances, finishing requirements, fronts, etc can be found in the installation and owner's manual

Specifications 8KL

EXTERIOR CHASE MINIMUM HEIGHT REQUIREMENTS



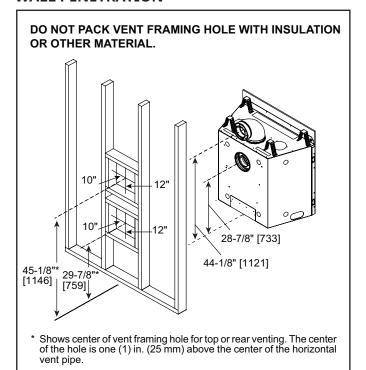
- * NOTE: If overhang (A) is less than 2 inches, clearance from top of termination cap to bottom of overhang (B) may be 0 inches.
- A Measured from back of vent cap to end of overhang
- B Measured from bottom of overhang to top of termination cap

Vinyl Siding Shield (TRAP-VSS) Information TRAP-VSS <u>required</u> if overhang (A) is greater than 3 inches but less than 5 inches and B dimension is less than 18 inches.

TRAP-VSS $\underline{recommended}$ if either of the below is true:

- Overhang (A) is less than 5 inches (to combat water infiltration)
- A vinyl overhang is present

WALL PENETRATION



PRODUCT LISTING CODES		
US	ANSI Z21.88-2019	
CAN	CSA 2.33-2019	
C UL US LISTED	UL307B	

Product information provided is not complete and is subject to change without notice. Product installation must adhere strictly to instructions accompanying product to avoid risk of fire and potential injury.



No one builds a better fire

Heat & Glo — A Brand of Hearth & Home Technologies 7571 215th Street West | Lakeville, MN 55044 877-486-9123 | heatnglo.com

