THE BENEFITS OF CHOOSING MAJESTIC

ALL OF OUR VENT FREE GAS LOG SETS OFFER:

♦ HAND-PAINTED DETAILS FOR AUTHENTIC LOOK

All of our log sets are inspired by nature and hand-painted for incredible realism and life-like detail. This gives every log set a truly unique look.

♦ FLEXIBLE INSTALLATION

Our log sets allow for installation in any existing firebox without the need for venting — making them a terrific choice for just about any room in your home. (All available for natural gas or propane.)

♦ TWO STYLES — REFRACTORY CEMENT OR CERAMIC FIBER

You'll see log sets offered in one of these two materials. Refractory Cement log sets allow for more fine detailing while Ceramic Fiber log sets reflect more heat.

◆ EFFICIENCY SAVINGS

With a remarkable 99% efficiency rating, Majestic vent free gas log sets maximize heating operation to provide optimum fuel savings.


LUXURY SERIES

MOJO BURNER

Our designer log set offers up to 38,000 BTUs, instant dancing yellow flames, flickering embers and standard grate and irons for an incredibly realistic look. Its robust design makes the Mojo the perfect choice for taller fireplace openings or existing masonry fireplaces.

Mojo Vent Free Log Set (MJ27)

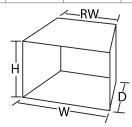
- **EXCLUSIVE** Natural Blaze Technology
- Massive random stack fiber log set
- Ceramic fiber refects more heat
- Hi/Lo thermostatic remote control
- Grate and 13" forged andirons
- Includes volcanic rock, rock wool and embers



Specifications

Fireplace Opening (Width x Height x Depth x Rear Width)			BTU/Hr. Manual Control		BTH/Hr. Millivolt Control		BTH/Hr. Signature Command		Heating Capacity
MODEL	Manual/Millivolt	Signature Command	NG	LP	NG	LP	NG	LP	(Sq. Ft.)*
CLASSI	ıc								
PH18-R	25"W x 17"H x 13"D x 171/2"RW	_	18,000-30,000	22,500-30,000	20,000-30,000	24,500-30,000	_	_	1,500
PH24-R	29"W x 17"H x 13"D x 191⁄2"RW	_	19,000-36,000	25,000-36,000	24,000-36,000	29,000-36,000	_	_	1,800
EYF24-F	29"W x 17"H x 13"D x 19½"RW	_	19,000-36,000	25,000-36,000	24,000-36,000	29,000-36,000	_	_	1,800
EYF18-R	25"W x 17"H x 13"D x 171/2"RW	_	18,000-30,000	22,500-30,000	20,000-30,000	24,500-30,000	_	_	1,500
EYF24-R	29"W x 17"H x 13"D x 191⁄2"RW	_	19,000-36,000	25,000-36,000	24,000-36,000	29,000-36,000	_	_	1,800
TRADIT	IONAL								
DEB20	27"W x 17"H x 131/4"D x 18"RW	_	_	_	18,000-28,000	20,000-28,000	_	_	1,400
DEB24	281/2"W x 17"H x 131/4"D x 221/4"RW	_	_	_	25,000-34,000	30,000-34,000	_	_	1,700
DEB30	32.5"W x 17"H x 131/4"D x 251/2"RW	_	_	_	25,000-34,000	30,000-34,000	_	_	1,700
BOCL18	26"W x 17"H x 13"D x 18"RW	_	_	_	19,000-28,000	23,000-28,000	_	_	1,400
BOCL24	29"W x 17"H x 13"D x 221/4"RW	_	_	_	26,000-38,000	26,000-34,000	_	_	1,900
BOCL30	33"W x 17"H x 13"D x 251/4"RW	_	_	_	26,000-38,000	26,000-34,000	_	_	1,900
DELUXI	Ē								
H018-R	26"W x 17"H x 13"D x 18"RW	281/2"W x 17"H x 13"D x 201/4"RW	_	_	19,000-28,000	22,000-27,000	19,000-28,000	22,000-27,000	1,400
H024-R	29"W x 17"H x 13"D x 221/4"RW	31"W x 17"H x 13"D x 251/4"RW	_	_	25,000-37,000	28,000-36,000	25,000-37,000	28,000-36,000	1,850
H030-R	33"W x 17"H x 13"H x 251/4"RW	35"W x 17"H x 13"H x 251/4"RW	_	_	25,000-37,000	28,000-36,000	25,000-37,000	28,000-36,000	1,850
H018-F	26"W x 17"H x 13"D x 18"RW	281/2"W x 17"H x 13"D x 201/4"RW	_	_	19,000-28,000	22,000-27,000	19,000-28,000	22,000-27,000	1,400
H024-F	29"W x 17"H x 13"D x 221/4"RW	31"W x 17"H x 13"D x 251/4"RW	_	_	25,000-37,000	28,000-36,000	25,000-37,000	28,000-36,000	1,850
H030-F	33"W x 17"H x 13"D x 251/4"RW	35"W x 17"H x 13"H x 251/4"RW	_	_	25,000-37,000	28,000-36,000	25,000-37,000	28,000-36,000	1,850
18ST-R	26"W x 17"H x 13"D x 18"RW	281/2"W x 17"H x 13"D x 201/4"RW	_	_	19,000-28,000	22,000-27,000	19,000-28,000	22,000-27,000	1,400
24ST-R	29'W x 17"H x 13"D x 221/4"RW	31"W x 17"H x 13"D x 251/4"RW	_	_	25,000-37,000	28,000-36,000	25,000-37,000	28,000-36,000	1,850
30ST-R	33"W x 17"H x 13"D x 251/4"RW	35"W x 17"H x 13"H x 251/4"RW	_	_	25,000-37,000	28,000-36,000	25,000-37,000	28,000-36,000	1,850
KW18-R	26"W x 17"H x 13"D x 18"RW	281/2"W x 17"H x 13"D x 201/4"RW	_	_	19,000-28,000	22,000-27,000	19,000-28,000	22,000-27,000	1,400
KW24-R	29"W x 17"H x 13"D x 221/4"RW	31"W x 17"H x 13"D x 251/4"RW	_	_	25,000-37,000	28,000-36,000	25,000-37,000	28,000-36,000	1,850
KW30-R	33"W x 17"H x 13"D x 251/4"RW	35"W x 17"H x 13"H x 251/4"RW	_	_	25,000-37,000	28,000-36,000	25,000-37,000	28,000-36,000	1,850
_UXUR	Υ								
MJ27NR	30"W x 19"H x 14"D x 27"RW	_	_	_	25,500-38,000	29,500-37,000	_	_	1,900
SPECIA	ALTY SEE-THRU								
NBST27	32"W x 211/2"H x 21"D	_	_	_	26,000-39,000	30,000-39,000	_	_	1,950

*Individual results may vary and are dependent on the shape and design of your space, the amount and quality of insulation in your home, the outdoor temperature, and other factors.



Your Majestic Dealer: -



A Brand of Vermont Castings Group 149 Cleveland Drive Paris, Kentucky 40361 majesticproducts.com



MIX

Paper FSC^e C022740





















Majestic Vent Free Gas Logs Fine Detail. Beautiful Realism. Every Time.





Split Timber (ST-R) with Enhancement Kit

- **EXCLUSIVE** Natural Blaze Technology
- Available with the **EXCLUSIVE** Signature Command® system or millivolt control
- Taller log stack is perfect for bigger fireplaces
- Low profile design for glowing ember look
- Refractory cement for fine detailing

with two additional logs - Includes volcanic rock, rock wool embers and embered

log switch



Split Timber (ST-R)

▼ Highland Oak Log Set (HO-R, HO-F)

- **EXCLUSIVE** Natural Blaze Technology
- Available with **EXCLUSIVE** Signature Command® system or millivolt control
- Low profile design for a true glowing ember look
- Refractory cement for fine detailing or ceramic fiber to reflect more heat
- Includes volcanic rock and rock wool embers



DELUXE SERIES

NATURAL BLAZE BURNER

Our Kentucky Wildwood, Split Timber, and **Highland Oak log sets feature exclusive** technology from Majestic, as well as a more robust look, making them perfect for larger fireplaces.

EXCLUSIVE Natural Blaze Technology

This innovative burn system provides taller, more lively flames, creating a realistic, moving fire. Achieving beautiful yellow flames instantly, Natural Blaze technology produces an authentic fire, every time.

EXCLUSIVE Signature Command® Option

With electronic ignition, this system lights the pilot only when you turn it on, eliminating the need for a standing pilot and saving energy! It's battery operated, so you can be assured of fireplace operation even if the power goes out. And with 3-step flame height adjustment and optional touch screen remote, you'll have the ultimate in fireplace control at your fingertips.





Kentucky Wildwood Log Set (KW-R)

- **EXCLUSIVE** Natural Blaze Technology
- Available with EXCLUSIVE Signature Command® system or millivolt control
- Burner comes standard with cast iron grate
- High definition refractory cement hand-painted for fine detailing and ultimate realism
- Includes volcanic rock, rock wool embers and ember bed log switch


SPECIALTY OPTION

NATURAL BLAZE BURNER

For see-thru fireplaces, this log set is specifically designed with a unique look on both sides for a truly authentic stack, no matter how you look at it.

SEE-THRU LOG SET (NBST27)

- **EXCLUSIVE** Natural Blaze Technology
- Ceramic fiber reflects more heat
- Available in millivolt control
- Includes volcanic rock, rock wool embers and ember bed log switch



TRADITIONAL SERIES

TRIPLE PLAY® & DEB BURNERS

These log sets feature a low-profile burner for a piled ember look and a front burner to create the effect of glowing coals. They also provide radiant heat for more efficient warmth and cozy comfort.



Blazing Oak Log Set (BOCL)

- Triple Play® burner system with yellow flames, deep ember bed and glowing logs
- Ceramic fiber reflects more heat
- Available in millivolt control
- Includes volcanic rock, rock wool embers and ember bed log switch



Aged Hickory Log Set (DEB)

- Ember Blaze burner system with low-profile design for piled ember look
- Ceramic fiber reflects more heat
- Available in millivolt and manual control
- Includes volcanic rock

CLASSIC SERIES

EYF & PH BURNERS

These log sets feature burners with flames in the front and rear, adding warmth and ambience to any room.



Mountain Oak Log Set (EYF-R)

- EYF burner
- Refractory cement for fine detailing
- Detailed log design
- Available in millivolt and manual control
- Includes volcanic rock



Charred Hickory Log Set (EYF-F)

- EYF burner
- Ceramic fiber reflects more heat
- Detailed log design
- Available in millivolt and manual control
- Includes volcanic rock



Mountain Cedar Log Set (PH-R)

- PH burner
- Refractory cement for fine detailing
- Available in millivolt and manual control

Optional Accessories





See our Ambient Technologies® catalog for a complete line of remotes and thermostats



Ember remote receiver cover



Flat black adjustable hood (28" - 48")



Metal insulated remote receiver cover



Cinders



Log switch with 12" wire



Decorative fiber ember kit