Specifications REVO-H31

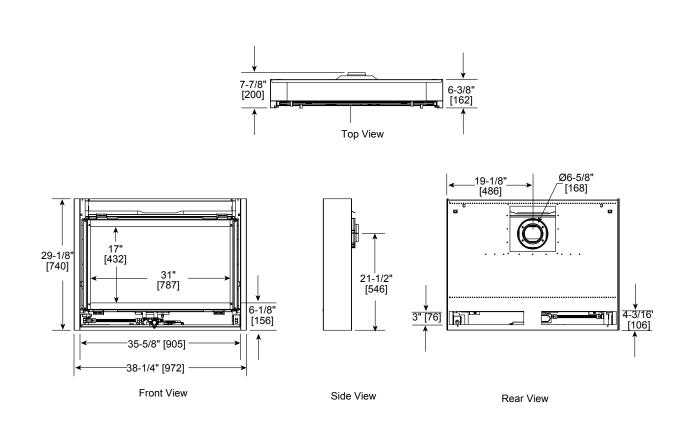


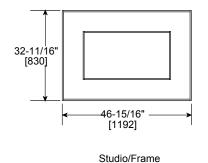
Please consult the manufacturer's installation manual for all details and requirements before making a final design layout decision.

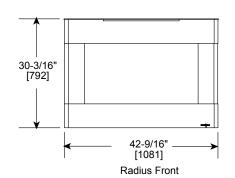
# **REVO-H31**

Direct Vent Gas Fireplace

MODEL	FRONT WIDTH		BACK WIDTH		HEIGHT		DEPTH		VIEWING AREA
REVO-H31	Actual	Framing	Actual	Framing	Actual	Framing	Actual	Framing	31 x 17
	38-1/4	39-3/8	38-1/4	39-3/8	29-1/8	39	7-7/8	2-5/8	





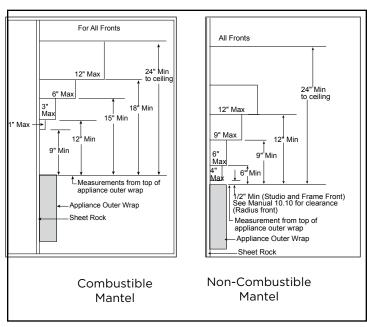


Specifications REVO-H31

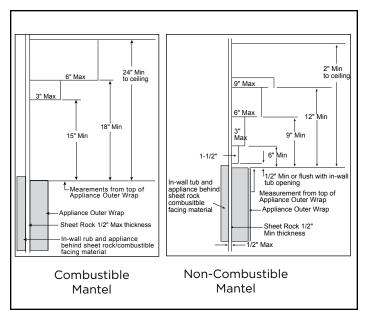
#### MINIMUM FIREPLACE CLEARANCES

AREA	TO COMBUSTIBLES (in inches)		
CLEARANCE TO CEILING	24		
FINISHED FLOOR	4		
COMBUSTIBLE FLOORING	0		
BEHIND APPLIANCE	0		
TO ADJACENT WALL	12		

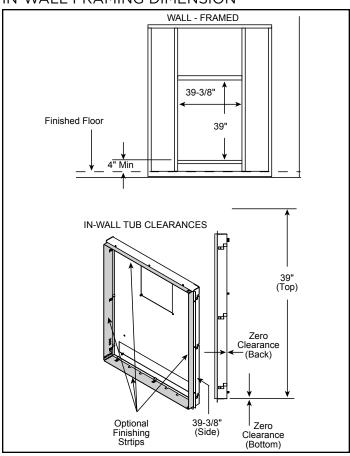
### **ON-WALL MANTEL PROJECTIONS**



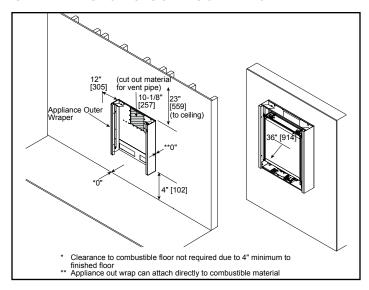
## IN-WALL MANTEL PROJECTIONS



### IN-WALL FRAMING DIMENSION



## **CLEARANCES TO COMBUSTIBLES**



PRODUCT LISTING CODES				
US	ANSI Z21.88*2009			
CAN	CSA 2.33a-2009			
C (UL) US LISTED	UL307B			

Product information provided is not complete and is subject to change without notice. Product installation must adhere strictly to instructions accompanying product to avoid risk of fire and potential injury.

Additional information can be found online at www.heatnglo.com



