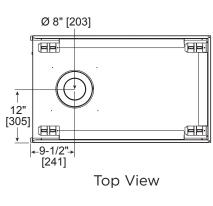
Specifications Pier-36TRB-IFT



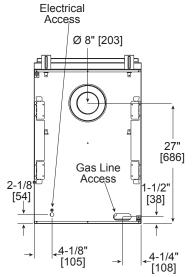
Please consult the manufacturer's installation manual for all details and requirements before making a final design layout decision.

# Pier-36TRB-IFT Direct Vent Gas Fireplace

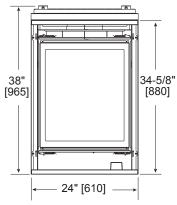
MODEL	FRONT WIDTH		BACK WIDTH		HEIGHT		DEPTH		GLASS SIZE
	Actual	Framing	Actual	Framing	Actual	Framing	Actual	Framing	_
Pier-36TRB-IFT	40-1/2" [1029]	40" [1016]	40-1/2" [1029]	40" [1016]	38" [965]	38-1/8" [968]	24" [610]	23" [584]	33" x 21-5/8" [838 X 549]



Front View



Left View

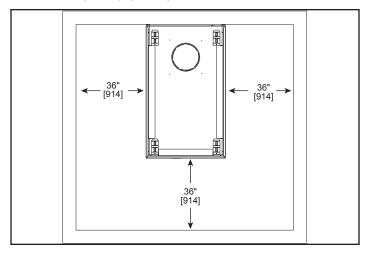


Right View

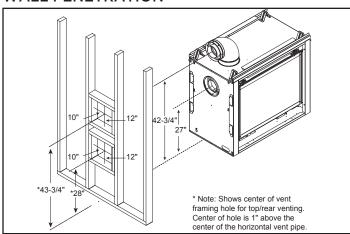
## MINIMUM FIREPLACE CLEARANCES

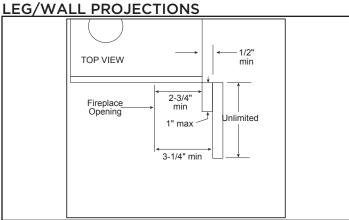
AREA	TO COMBUSTIBLES
CLEARANCE TO CEILING	31
COMBUSTIBLE/NON-COMBUSTIBLE FLOOR	0
ENDS OF APPLIANCE	1/2
GLASS SIDES OF APPLIANCE	36

#### APPLIANCE LOCATION

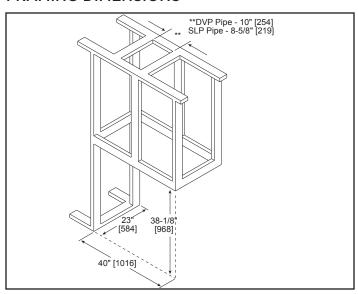


## WALL PENETRATION

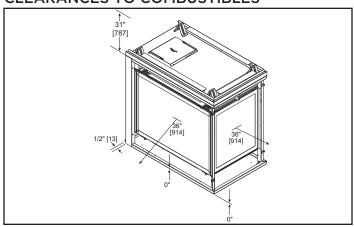




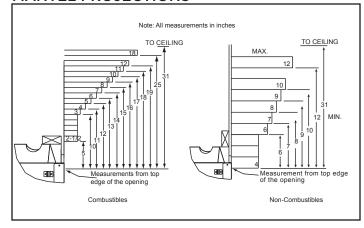
#### FRAMING DIMENSIONS



## **CLEARANCES TO COMBUSTIBLES**



## **MANTEL PROJECTIONS**



PRODUCT LISTING CODES				
US	ANSI Z21.88-2007			
CAN	CSA 2.33a-2007			
C UL US LISTED	UL307B			

Product information provided is not complete and is subject to change without notice. Product installation must adhere strictly to instructions accompanying product to avoid risk of fire and potential injury.

Additional information can be found online at www.heatnglo.com



