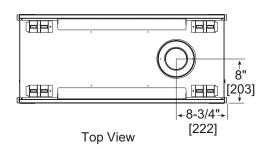
Specifications GDST3831I

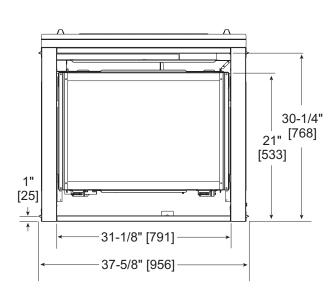


Please consult the manufacturer's installation manual for all details and requirements before making a final design layout decision.

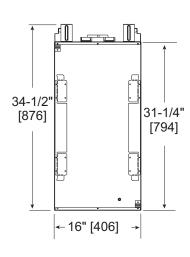
GDST3831| See-Through Direct Vent Gas Fireplace

MODEL	HEIGHT		FRONT WIDTH		BACK WIDTH		DEPTH		VIEWING AREA
	Actual	Framing	Actual	Framing	Actual	Framing	Actual	Framing	07.0/40 40.4/40
GDST3831I	34-1/2" [876]	34-3/4" [883]	37-5/8" [956]	38-1/8" [968]	37-5/8" [956]	38-1/8" [968]	16" [406]	15" [381]	27-3/16" x 18-1/16" [691 x 459]

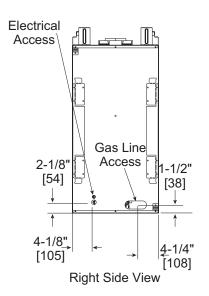




Front View



Left Side View

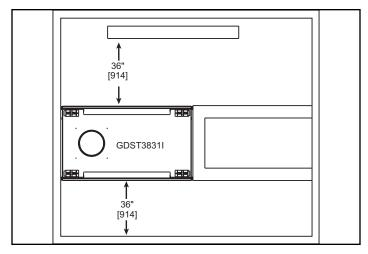


Specifications GDST38311

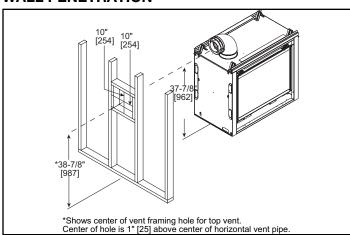
MINIMUM FIREPLACE CLEARANCES

AREA	TO COMBUSTIBLES		
CLEARANCE TO CEILING	31		
COMBUSTIBLE/NON-COMBUSTIBLE FLOOR	0		
ENDS OF APPLIANCE	1/2		
GLASS SIDES OF APPLIANCE	36		

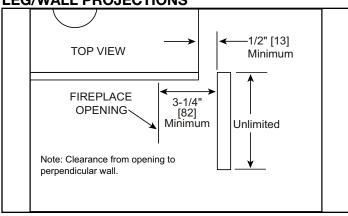
APPLIANCE LOCATION



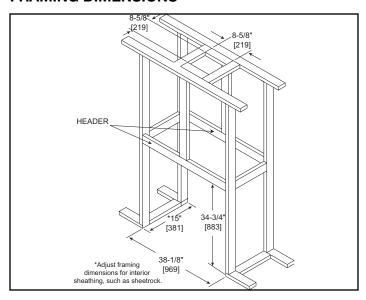
WALL PENETRATION



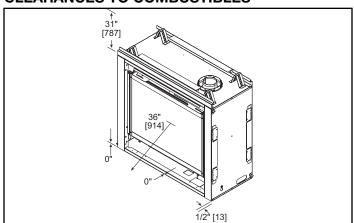
LEG/WALL PROJECTIONS



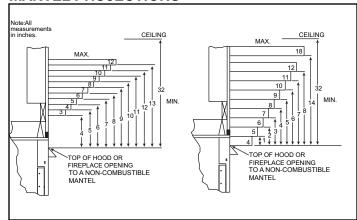
FRAMING DIMENSIONS



CLEARANCES TO COMBUSTIBLES



MANTEL PROJECTIONS



PRODUCT LISTING CODES				
US	ANSI Z21.88-2007			
CAN	CSA 2.33a-2007			
C UL US LISTED	UL307B			

Product information provided is not complete and is subject to change without notice. Product installation must adhere strictly to instructions accompanying product to avoid risk of fire and potential injury.

Additional information can be found online at www.heatilator.com



